



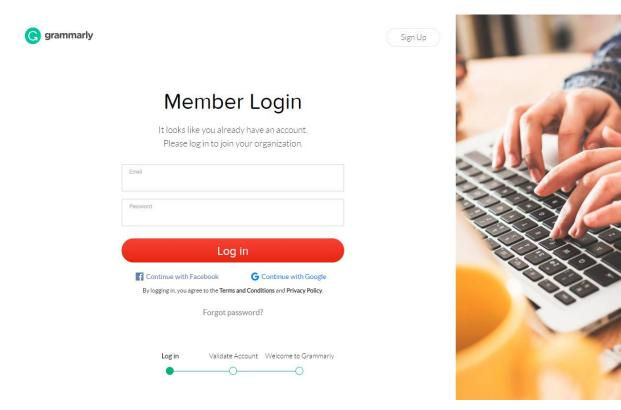
It is grammar checking technological tool which reviews and improves text by correcting grammar, spelling, word choice and style errors with accuracy. It also detects plagiarism by checking texts against over 8 million web pages.

## How to register

Step1: Please visit the library website by using the URL http://library.iimb.ac.in/library or scan the QR code.

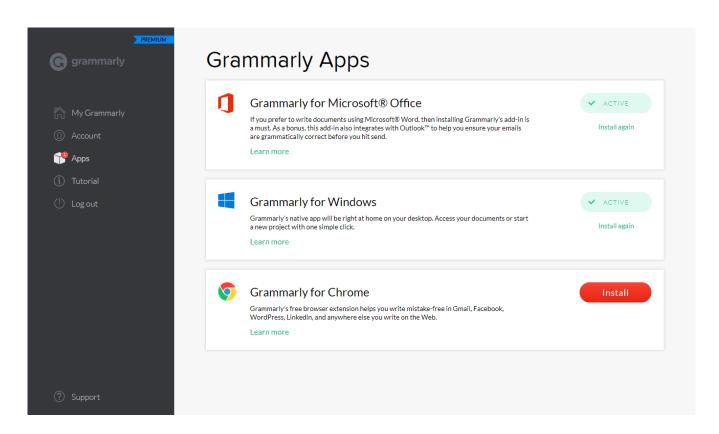
Step2: Select the Database A-Z list from E-Databases on the left navigation or by clicking on the letter "G" from the alphabetical list, here you can find the title Grammarly.com. Please login with remote access if you are accessing it off-campus.

Step3: Please click on sign Up and register with your IIMB email id and password.

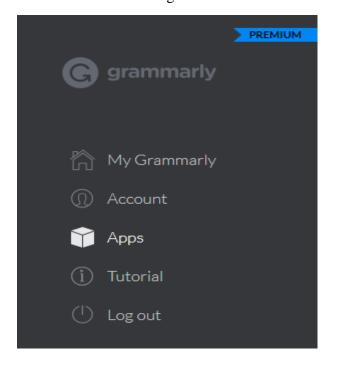


For any queries please contact.

Email: libraryit@iimb.ac.in Phone: 08026993113 Step4: Login to Grammarly and you can find the Grammarly Apps for Windows, Microsoft Office, Google chrome, Firefox, etc. Please install these apps one by one.



Step5: Please confirm whether your premium account is activated or not. You can find your activation details on left navigation.





Grammarly.com

For any queries please contact.

Email: libraryit@iimb.ac.in Phone: 08026993113